



Design by Pavla Kopalová Drábková


PRECIOSA Rocailles 331 19 001; 10/0





Preciosa Ornela introduces seed beads from the PRECIOSA Traditional Czech Beads $^{\text{TM}}$ brand.

Preciosa-Ornela.com



Rainbow Chain

Create a rainbow necklace in PRECIOSA PermaLux colors according to our tutorial. Even children will be able to make this happy, colorful necklace or bracelet out of connected seed bead rings quite easily. Each child can design their own necklace, so give their little hands something to do and let them get creative.


Materials and tools: 331 19 001; 10/0 22m15 dark violet matt PRECIOSA Rocailles 331 19 001; 10/0 331 19 001; 10/0 22mo1 light yellow matt 22m16 wintergreen matt 331 19 001; 10/0 331 19 001; 10/0 22mo2 sunflower yellow matt 22m17 emerald green matt 331 19 001; 10/0 331 19 001; 10/0 22mo3 mocca beige matt 22m19 turquoist matt 331 19 001; 10/0 331 19 001; 10/0 22mo4 coral matt 22m20 azure blue matt 331 19 001; 10/0 331 19 001; 10/0 22mo5 light salmon matt 22m21 blue matt 331 19 001; 10/0 331 19 001; 10/0 22m06 dusty rose matt 22m22 grey matt 331 19 001; 10/0 - a thin nylon line; scissors 22mo7 brown matt 331 19 001; 10/0 22mo8 wildberry red matt 331 19 001; 10/0 22mo9 pink matt 331 19 001; 10/0 22m10 rose matt 331 19 001; 10/0 22m11 rose matt Difficulty: 331 19 001; 10/0 22m12 lavendar matt **Technique:** stringing 331 19 001; 10/0 22m13 lilac matt Procedure:

String 40x beads in one color.

beads.

If you want smaller rings, string fewer seed

331 19 001; 10/0 22m14 violet matt



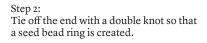








Continue until you have the desired





necklace length. String another 40x seed beads in a different color and thread the line through the first seed bead ring. Then tie it off once again

Step 4:









with a double knot.

